

## Your Retirement Guide 2025

For Defined Benefit Program members





The California Public Employees' Pension Reform Act of 2013 made changes to the plan structure that primarily affect benefits for members first hired to perform CalSTRS creditable service on or after January 1, 2013. These members are under the CalSTRS 2% at 62 benefit structure. Members under the **CaISTRS 2% at 60** benefit structure are those who:

- Were first hired to perform service that could be credited to the Defined Benefit Program on or before December 31, 2012.
- Were CalSTRS members before 2013, terminated their membership and then returned to active membership on or after January 1, 2013.
- Performed service that could be credited to the Defined Benefit Program and were subject to coverage under a different retirement system, including Social Security, on or before December 31, 2012.
- Were members of a concurrent retirement system on or before December 31, 2012, and who performed service under that system within six months of becoming a CaISTRS member.

Determine whether you're a CalSTRS 2% at 60 member or a CalSTRS 2% at 62 member by viewing your *Retirement Progress Report* at **myCalSTRS.com**.

Differences between the two benefit structures include final compensation, normal retirement age, creditable compensation cap and contribution rate.

In addition, CalSTRS 2% at 62 members are not eligible for benefit enhancements, the Reduced Benefit Election or the CalSTRS Replacement Benefits Program.

See the CalSTRS *Member Handbook* at **CalSTRS.com/ publications** to learn more.

This booklet contains information for a CalSTRS Defined Benefit Program service retirement. If you think you may be eligible for a disability benefit, see *Your Disability Benefits Guide*. If you're applying for a disability benefit and wish to apply for a service retirement benefit while your application for disability benefits is being evaluated, complete the *Disability Benefits Application*. If you're a Cash Balance Benefit Program participant, complete the appropriate Cash Balance Benefit Program applications at **CalSTRS.com/publications** and **CalSTRS.com/forms**.



# Contents

- 2 Your benefit of a lifetime
- **3** Your CalSTRS retirement timeline
- 4 Your planning checklist
- 5 CalSTRS benefits planning services
- 6 Step 1: Research your retirement decisions
  - 7 Your Defined Benefit Program retirement benefit
  - 15 Your Defined Benefit Supplement account funds
  - 18 CalSTRS Pension2®
  - 19 Your other considerations
  - 23 Working after retirement
- 26 Step 2: Complete and submit your application and forms
  - 30 Service retirement forms checklist
  - 31 CalSTRS' role in your retirement process
- **34** Glossary

CalSTRS is governed by the Teachers' Retirement Law, available at **CalSTRS.com**, and other governing laws. If there is a conflict between the law and this booklet, the law prevails. We make reasonable effort to provide accurate information in our publications, but such information is not meant to replace the law or provide legal or financial advice. To stay informed, consult a variety of sources, including **CalSTRS.com**, the California State Legislative Counsel at **leginfo.legislature.ca.gov**, your union and elected legislative representatives. We can provide you with information on your benefit choices, but we do not provide legal, financial, tax or other advice. For such advice, consider consulting a professional in the relevant field.



# Your benefit of a lifetime

You're approaching one of life's most important milestones retirement from your working career. Your smooth transition to this new stage of your life requires thoughtful planning, and CalSTRS is here to help you.

#### Your retirement plan

As a CalSTRS member, you participate in a hybrid retirement system that consists of traditional defined benefit (Defined Benefit Program), cash balance (Defined Benefit Supplement Program) and voluntary defined contribution (CalSTRS Pension2) plans.

Your CalSTRS retirement benefit, a defined benefit pension, is based on a formula that provides a fixed percentage of your final compensation based on your age when you retire and your years of service credit:

#### service credit × age factor × final compensation = your retirement benefit

Your monthly retirement benefit is guaranteed for your life and, if you elect an option, the lives of your beneficiaries after your death.

Learn more about the service retirement formula on page 8.

You also have survivor and disability benefits.

#### Your resources

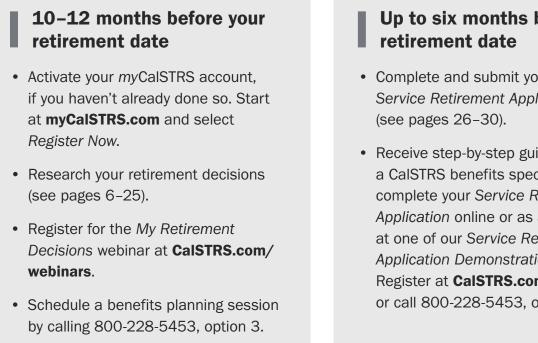
This booklet takes you through the service retirement application process. You'll find tips and checklists to help you plan and prepare for your retirement.

In addition to this guide, you can turn to the *Member Handbook*, **CaISTRS.com** and your most recent *Retirement Progress Report* for information.

Your *Retirement Progress Report*, available at **myCalSTRS.com**, is the annual statement of your CalSTRS accounts and includes retirement benefit estimates if you're age 45 or older and if you have at least five years of service credit.

## Your CalSTRS retirement timeline

This timeline of events from the year before your retirement will give you an idea of what to do and when. Although your specific timeline may differ, it's better to prepare for retirement early to avoid delays that may occur during the peak months of April through July.



 Check if pending or new legislation may affect your benefits or influence the timing of your retirement at CalSTRS.com/legislation.

## Up to six months before your

- Complete and submit your Service Retirement Application
- Receive step-by-step guidance from a CalSTRS benefits specialist to complete your Service Retirement Application online or as a paper form at one of our Service Retirement Application Demonstration webinars. Register at CalSTRS.com/webinars or call 800-228-5453, option 3.



For a timeline of what happens after you submit your application, review CalSTRS' role in your retirement process on page 31.



#### Your planning checklist Use this checklist while planning for your CalSTRS retirement

- **Read this guide** and the retirement planning sections of the *Member Handbook*.
- □ **Go online to myCalSTRS.com** to activate your *my*CalSTRS account, if you haven't already.
- ☐ Take advantage of benefits planning services. Learn more about webinars and benefits planning sessions at CalSTRS.com/benefits-planning-services.
- Estimate your monthly benefit using the online calculator at CalSTRS.com/calculators or the benefit estimate worksheets in the Member Handbook. Your Retirement Progress Report includes estimates if you're age 45 or older and have at least five years of service credit.
- □ Consider purchasing additional service credit to increase your benefit if you did not purchase it earlier in your career and you have eligible service to purchase. Your purchase must be paid in full before your retirement date. See the *Purchase Service Credit Now* fact sheet available at CalSTRS.com/publications.
- Consider making a preretirement election of an option to provide a lifetime monthly benefit to someone if you should die before retirement. Find the *Preretirement Election of an Option* form on *my*CalSTRS and at CalSTRS.com/forms. See the *Member Handbook* to learn the advantages and disadvantages.
- Make sure your one-time death benefit recipient information is current. You can find your recipient information in your myCalSTRS account under Manage Your Beneficiary Selections. You can name or update a recipient using myCalSTRS or the Recipient Designation form, available at CalSTRS.com/forms.
- □ Learn more about CalSTRS Pension2 and decide if you'll roll over your Defined Benefit Supplement funds when you retire. Visit **Pension2.com** or call 888-394-2060 to learn more.
- □ Learn about Social Security and the federal rules that may impact any Social Security benefit you expect to receive. Visit ssa.gov to learn more.

- □ Check if pending or new legislation may affect your benefits or influence the timing of your retirement. Sources include your legislative representative, your union representative and CalSTRS.com/legislation.
- Gather clear, unaltered photocopies of required documents.

If you're electing an option beneficiary, you'll need:

- Birth certificate or other acceptable verification of birthdate, such as a state-issued ID, birth record, U.S. passport photo ID page or certain U.S. military IDs, for each option beneficiary.
- Marriage certificate or other proof of a name change, if your option beneficiary's name is different from the name on their birth certificate.

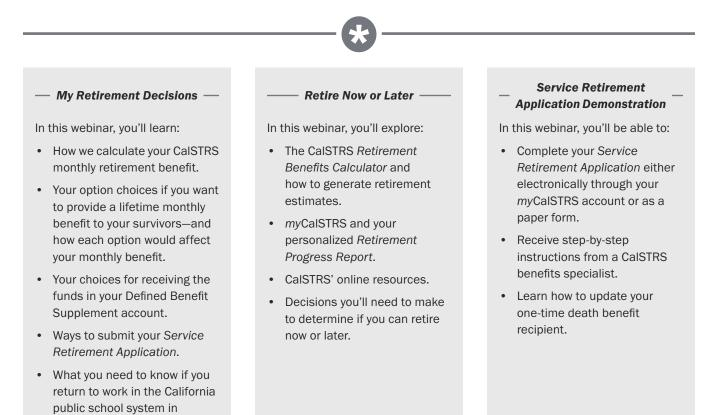
**Note:** If you elected an option beneficiary before retirement, you may still need to verify your beneficiary's birthdate.

If a portion of your CaISTRS benefit was awarded to another party, you'll need:

- A complete certified copy of your community property settlement documents. For more information, see the Community Property Guide at CalSTRS.com/ publications.
- □ Notify your employer that you intend to retire. When you resign from your CalSTRS-covered position, ask your employer which forms they require.
- □ Complete section 1 of the *Express Benefit Report* form, available at CalSTRS.com/forms, and submit the form to all employers from your last school year so they can complete the employer sections, even if you do not have unused sick leave. Your employers must also report your last day of work, vacation or compensated approved leave on this form.
- Complete and submit your Service Retirement
   Application using myCalSTRS for faster processing, or complete the paper application available at
   CalSTRS.com/forms.

## **CalSTRS** benefits planning services

Now that you're ready to retire, explore your benefits with the help of a CalSTRS benefits specialist in these interactive group sessions with fellow educators. Attending a CalSTRS webinar or benefits planning session can help you make the best decisions for your retirement.



#### **Benefits planning sessions**

retirement.

Our benefits specialists can help you plan your CalSTRS retirement by providing estimates and explaining how different choices will affect your benefit. You can talk to a benefits specialist over the phone, in person at a CalSTRS member service center or in an online appointment.

Schedule a benefits planning session six to 12 months before your retirement date. Appointments are scheduled two to six weeks in advance, and it's easier to schedule during the nonpeak months of August through March.



Register for a webinar at **CalSTRS.com/webinars** or call 800-228-5453, option 3, to schedule a benefits planning session.

怨

STEP ONE: Research your retirement decisions

You have choices to explore and decisions to make regarding your Defined Benefit Program pension and your Defined Benefit Supplement account funds.

#### **Defined Benefit Program pension**

When you're eligible to retire, you'll receive a guaranteed lifetime monthly retirement benefit. Your benefit amount is based on a formula determined by a fixed percentage of your final compensation based on your age when you retire and your years of service credit:

service credit × age factor × final compensation = your retirement benefit

#### **Defined Benefit Supplement Program account**

This account provides additional money for retirement. The funds in your Defined Benefit Supplement account generally come from additional or extra-pay assignments, such as yearbook or science club advisor, soccer coach or band director, when you work in excess of one year of service credit in a school year.

Your account balance includes your contributions, your employer's contributions, interest earned, and any additional earnings credits declared by the Teachers' Retirement Board. If declared, an additional earnings credit is based on your Defined Benefit Supplement account balance as of June 30 for the year the earnings credit is attributed.

This account earns a guaranteed interest rate, and when you retire, you'll receive all the funds in your account as a lump-sum payment, monthly annuity or a combination of the two.

#### **Return of excess member contributions**

If you make contributions on earnings in excess of one year of service credit, you're eligible for a return of your contributions that exceed the contribution rate for Defined Benefit Supplement compensation—8% for CalSTRS 2% at 60 members and 9% for CalSTRS 2% at 62 members.

Any excess member contributions you made during the school year are reported on your *Retirement Progress Report* in mid-September. Your *my*CalSTRS account shows a breakdown of excess contributions by employer.

We'll return excess member contributions to your employer in late September. Your employer is responsible for returning your excess member contributions to you, less any authorized adjustments or tax withholding. If you have questions regarding the return of your excess contributions, contact your employer.

Your returned pretax member contributions are considered taxable income in the year you receive the funds regardless of when you initially paid the contributions.

#### Your Defined Benefit Program retirement benefit

As a California public school prekindergarten through community college teacher or administrator, you're eligible for a lifetime monthly pension in retirement.

#### When are you eligible to retire?

Your age and service credit are used to determine your eligibility for a CaISTRS retirement benefit.

If you're a CaISTRS 2% at 60 member, you're eligible to retire under the CaISTRS Defined Benefit Program if you're either age 50 and have at least 30 years of service credit, or age 55 and have at least five years of service credit.

If you're at least age 55 and a member of certain other public retirement systems in California, you may retire with fewer than five years of service credit if you service retire concurrently from both systems at the same time. See page 20 for more information about concurrent retirement and a list of eligible systems.

If you're a CaISTRS 2% at 62 member, you can retire at age 55 with five years of service credit—or fewer under the special circumstances of concurrent retirement.

Determine whether you're a CalSTRS 2% at 60 member or a CalSTRS 2% at 62 member, plus find your service credit total, by checking your *Retirement Progress Report*.

## What day will you choose for your retirement date?

Before you can officially retire with CalSTRS, you must complete the Service Retirement Application and choose your retirement date. You'll be officially retired as of the retirement date you put on your application.

The earliest date you can retire is the day after your last day of work, vacation or compensated approved leave, whichever is later. You must include your last day of work, vacation or

Unfamiliar with a term? See the glossary starting on page 34.

compensated approved leave on your application, which must be before your retirement date. Your employer will verify this date on the *Express Benefit Report*.

Your first benefit payment will be calculated from your retirement date through the end of the month in which you retire. If your retirement date is not the first day of the month, your benefit payment will be prorated for that month.



Retiring before the end of the school year? Talk to a CaISTRS benefits specialist before retiring midyear to determine how that could affect your retirement. See page 10 for more information.



#### How is your benefit calculated?

Your retirement benefit is based on a formula that provides a fixed percentage of your final compensation based on your age when you retire and your years of service credit:

#### service credit × age factor × final compensation = your retirement benefit

#### Service credit

Service credit is the number of years, including partial years, you have worked and contributed to CalSTRS:

- You earn service credit every day you work or are on paid leave.
- You can earn up to 1.000 year of service credit in one school year. If you work less than full time, your service credit for the school year may be less than 1.000.

A school year is July 1 through June 30. For part-time, temporary, substitute or adjunct educators, service credit for one school year is equal to the salary you actually earned in an

assignment divided by your annualized pay rate for that assignment. If you work multiple assignments, your service credit is the total service credit you earn from all your individual assignments, up to one year of service credit in a school year. See the *Member Handbook* for examples.

If you earn more than one year of service credit by performing additional or extra-pay assignments, a portion of your contributions and your employer's contributions on service performed in excess of one year are credited to your Defined Benefit Supplement account.

#### Age factor

The age factor is the percentage of your final compensation you'll receive as a retirement benefit for every year of service credit. The percentage is determined by your age on the last day of the month in which your retirement is effective.

**For CaISTRS 2% at 60 members**, the basic age factor is set at 2% at age 60. If you retire before age 60, the age factor gradually decreases to 1.10% at age 50. If you retire after age 60, it increases to a maximum of 2.40% at age 63. If you qualify for the 0.20% career factor by having at least 30 years of service credit, you reach the maximum age factor of 2.40% at age 61 and six months.

**For CaISTRS 2% at 62 members**, the basic age factor is set at 2% at age 62. If you retire before age 62, it gradually decreases to 1.16% at age 55 and increases to a maximum of 2.40% at age 65. You're not eligible for the career factor enhancement.

**Note:** If you backdate your retirement date, your monthly benefit may be lower if your age factor changes, though you'll receive one retroactive lump-sum payment up front.

Be sure to confirm the accuracy of the birthdate we have on record for you by logging into your *my*CalSTRS account at **myCalSTRS.com** and selecting *Update your profile*.

#### **Career factor**

**For CaISTRS 2% at 60 members**, if you retire with at least 30 years of qualified service credit, a bonus of 0.20% will be added to your age factor, up to the maximum combined age and career factors of 2.40%. When you retire, up to two-tenths of one year of unused sick leave can count toward qualifying for the career factor. Neither service credit from a retirement incentive nor the purchase of nonqualified service credit can be used to qualify for the career factor.

For CalSTRS 2% at 62 members, you're not eligible for the career factor enhancement.



You can receive a benefit estimate from one of our benefits specialists, or you can use the *Retirement Benefits Calculator* at **CalSTRS.com/calculators** or the benefit estimate worksheets in the *Member Handbook*.

#### **Final compensation**

Final compensation is your highest average annual compensation earnable over a period of time, either 12 or 36 consecutive months depending on your benefit structure and years of service credit. If you retire before the end of the school year, or if there are months you did not perform creditable service, your final compensation may be affected.

**For CaISTRS 2% at 60 members**, if you have 25 or more years of service credit at retirement, we'll use 12 consecutive months of your highest average annual compensation earnable to determine your final compensation.

If you have fewer than 25 years of service credit, and you're not an eligible classroom teacher who has a collectively bargained final compensation period of 12 consecutive months, your final compensation is based on your highest average compensation earnable during any period of 36 consecutive months of paid employment covered by CaISTRS.

**For CalSTRS 2% at 62 members**, your final compensation is based on your highest average annual compensation earnable during any 36 consecutive months.

#### **Compensation earnable**

Your annual compensation earnable for a school year is the weighted average of the amount you would have been paid if you had worked in each of your assignments on a full-time basis, plus any remuneration in addition to salary, not including service for which contributions are credited to your Defined Benefit Supplement account.

**For CaISTRS 2% at 60 members**, if you became a member on or after July 1, 1996, there is a cap on compensation that counts toward your CaISTRS retirement benefit. For the 2024–25 fiscal year, the limit is \$345,000.

**For CaISTRS 2% at 62 members**, there is a cap on compensation that counts toward your CaISTRS retirement benefit. The cap is adjusted annually based on changes in the Consumer Price Index for All Urban Consumers: U.S. City Average. The cap is \$182,266 for the 2024–25 fiscal year.

**Note:** You can find the 2025–26 fiscal year compensation caps at **CaISTRS.com/limits**.

## How can a retirement incentive affect your benefit?

A retirement incentive may increase the service credit total used to calculate your benefit. Check if your employer offers a retirement incentive through CaISTRS and ask about application deadlines and retirement dates to qualify.

If your employer offers a retirement incentive through CaISTRS and you qualify, it cannot be included in your benefit calculation until we receive the *Express Benefit Report* form and all required documentation from your employer.

If you receive additional service credit through a retirement incentive and take any job, including substitute teaching, as an employee, independent contractor or as an employee of a third party within five years of retirement with the employer that offered the incentive, or receive unemployment benefits within one year of your retirement date, you'll lose the additional service credit and corresponding benefit increase starting in the first month a prohibited activity occurs.

In addition, if you receive a retirement incentive and later reinstate to active membership, you'll lose the additional service credit and corresponding benefit increase granted under the incentive.

## Learn about the retirement process

Now that you're ready to retire, sign up for our *My Retirement Decisions* webinar. It covers the decisions you'll need to make, including if you want to elect an option beneficiary, how to complete the *Service Retirement Application*, and what you'll need to know after retirement. Register at **CalSTRS.com/webinars**.

## What happens to your unused sick leave when you retire?

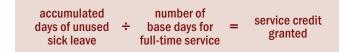
Your unused sick leave is converted to service credit when you retire. Each employer you worked for during the last year you earned creditable compensation must submit the *Express Benefit Report* form. We'll convert your unused sick leave to service credit using the information your employer reports on this form. If your employer submits the form after you submit your retirement application, it will not delay your initial benefit. Your full benefit will be recalculated once we process all *Express Benefit Report* forms submitted.

If you work full time, the number of accumulated unused sick leave days will be divided by the number of base service days required to complete your last school term.

If you work part time, the base service days are calculated based on the full-time equivalent.

Sick leave service credit cannot be used to meet eligibility requirements for service retirement. However, if you're a CaISTRS 2% at 60 member, up to two-tenths of one year of unused sick leave may be used to qualify for the career factor and the 25-year threshold for one-year final compensation.

Each employer during your last school year submits an *Express Benefit Report* that provides your unused sick leave balance to us. If you have unused sick leave with employers from previous years, those sick leave balances are only eligible for service credit if transferred to an employer submitting an *Express Benefit Report* for you. We do not govern the transfer of unused sick leave between employers. To determine if your previous sick leave is eligible for transfer, contact your previous employer to see if it meets requirements.



For retirements effective before January 1, 2013, only your last employer can report unused sick leave by submitting the *Express Benefit Report* form to CalSTRS.

Your employer is required to submit the *Express Benefit Report* form within 30 days of your retirement date or the date we receive your application, whichever is later even if you do not have unused sick leave.

## What if you choose a midyear retirement?

If you retire in the middle of the school year, your final compensation may be lower than expected if you received a salary increase toward the end of your career. This is because, for a midyear retirement, we may have to include the monthly average of your prior year's compensation earnable as part of your final compensation calculation. The calculation will have more of an effect if you're under the CaISTRS 2% at 60 benefit structure and have at least 25 years of service credit because your final compensation will be based on a 12-month period.

For example, if you have 25 years of service credit, earned \$66,000 last year and would have earned \$72,000 this year, your final compensation calculation for a January 1 retirement date would be:

\$66,000 ÷ 12 months = \$5,500 × 6 months =	\$33,000
\$72,000 ÷ 12 months = \$6,000 × 6 months =	+ \$36,000
	\$69,000
\$69,000 ÷ 12 months =	\$ 5,750

Your final compensation would be \$5,750—lower than the \$6,000 final compensation you would have earned by finishing out the school year.

Taking on additional assignments at a lower pay rate may also reduce your final compensation if you choose a midyear retirement. This is because your annual compensation earnable is determined, in part, as an average of the various pay rates for your work, up to one year of service credit in that school year.

In addition, retiring midway through the school term while working under the Reduced Workload Program will result in ineligibility for the program and may negatively affect your service credit and final compensation.

See the *Member Handbook* available at **CalSTRS.com/publications** for more information.

## Do you want to provide a monthly benefit to someone after you die?

You can choose to provide a lifetime monthly benefit to one or more persons, or a special needs trust, after you die. In exchange, you'll receive a reduced retirement benefit.

#### **Member-Only Benefit**

If you choose not to provide a monthly benefit to someone after you die and you did not make a preretirement option election, you'll receive your full retirement benefit, known as the Member-Only Benefit. This is the highest monthly benefit possible and will continue throughout your lifetime, stopping at the time of your death. Any contributions and interest remaining in your account at the time of your death will be paid to your one-time death benefit recipient.

#### **Modified Benefit**

If you choose to provide a monthly benefit to one or more persons, or a special needs trust, after you die, you'll need to choose the Modified Benefit, elect an option and designate one or more beneficiaries.

#### **Providing for one beneficiary**

If you would like to provide a monthly benefit to one beneficiary after you die, you can elect the 100% Beneficiary Option, the 75% Beneficiary Option or the 50% Beneficiary Option, or you can name one beneficiary and keep a portion of your benefit as a Member-Only Benefit by electing the Compound Option. Electing one of these options will reduce your monthly benefit for as long as you and your beneficiary are living. The amount your monthly benefit will be reduced is based on the option you choose, your age and the age of your beneficiary. See the Modified Benefit example on page 13 for more information.

#### Providing for more than one beneficiary

If you would like to provide a monthly benefit to more than one beneficiary after you die, you can elect the Compound Option. You can either:

 Name two or more option beneficiaries, with an option choice for each, and keep a portion of your benefit as a Member-Only Benefit.

OR

 Name two or more option beneficiaries, with an option choice for each, and not keep any of your benefit as a Member-Only Benefit.

If one of your beneficiaries dies before you, your benefit will increase, but the benefit payable to any living beneficiaries will not be adjusted.

To elect the Compound Option, complete and submit the *Compound Option Election* form with your *Service Retirement Application*. See the *Member Handbook* for more information.



#### **Choosing your option beneficiary**

Your option beneficiary can be a living person or a special needs trust but cannot be another type of trust, estate, charity or other entity. You may change an existing option beneficiary to a special needs trust without penalty if the trust's beneficiary is the same person as the previously named option beneficiary.

We may ask you to verify your birthdate and will ask you to verify the birthdates of your option beneficiaries.

You can learn how an option would affect your retirement benefit by reading the Modified Benefit example on the next page, using the *Retirement Benefits Calculator* at **CalSTRS.com/calculators** or attending a *CalSTRS and Your Retirement* benefits planning session where you'll receive a personalized estimate prepared by a CalSTRS benefits specialist. Call us at 800-228-5453, option 3, to schedule a session.

#### Nonspouse option beneficiary age rules

If you name someone other than your spouse or a former spouse as your option beneficiary, the type of option you can elect depends on your age and the age of your beneficiary:

- Under the **75% Beneficiary Option**, your nonspouse option beneficiary cannot be more than exactly 19 years younger than you.
- Under the **Compound Option**, your nonspouse option beneficiaries cannot be:
  - » More than exactly 19 years younger than you under the 75% Beneficiary Option.
  - » More than exactly 10 years younger than you under the 100% Beneficiary Option.

These federal age restrictions also apply to registered domestic partners and special needs trust beneficiaries.

#### Preretirement election of an option

If you're eligible to retire or are a concurrent member of another California public retirement system (see page 20) age 55 or older, you can make a preretirement election of an option to provide your loved ones with a lifetime monthly benefit if you should die before your retirement date. Complete the *Preretirement Election of an Option* form online using your *my*CalSTRS account or download the form at **CalSTRS.com/forms**.

If you're a concurrent member of another California public retirement system, age 55 or older with less than five years of CalSTRS service credit, we'll verify your retirement eligibility with the other retirement system. If you were ineligible for concurrent retirement at the time of election or at the time of death, your election will be void.

If you die before retirement, your beneficiaries will receive a lifetime monthly benefit based on the reduced benefit you would have been paid if you had retired on the date of your death.

If you cancel or change your preretirement election of an option before you retire, your monthly retirement benefit will be subject to an assessment that may reduce your benefit for your lifetime. In addition, if your beneficiary dies before you retire, your monthly retirement benefit may be reduced for your lifetime. If you have questions, contact us to schedule a session with a benefits specialist.

**Note:** If you elected an option before January 1, 2007, your option may have different rules. Verify your current option on your *Retirement Progress Report* at **myCalSTRS.com** or by calling us.

影

After you retire, you may change your option beneficiary only under limited circumstances. For more information, see the *Member Handbook* at **CaISTRS.com/publications**.





#### Modified benefit example Providing for one beneficiary



Daniel is planning to retire at age 60. His Member-Only Benefit will be \$3,750, which is the highest monthly benefit possible based on his age at retirement, his years of service credit and his final compensation. His spouse will be age 57 when he retires, and he wants to provide a monthly benefit to him after he dies. To do so, Daniel can elect one of the options below or the Compound Option.









Daniel's benefit when both he and his spouse are living.



Daniel's benefit if his spouse dies.

#### **100% Beneficiary Option**

If Daniel chooses the 100% Beneficiary Option, his monthly benefit will be reduced to **\$3,311** in exchange for providing the same amount of money to his spouse each month after he dies.

#### **75% Beneficiary Option**

If Daniel chooses the 75% Beneficiary Option, his monthly benefit will be reduced to **\$3,436**, and his spouse will receive the equivalent of 75% of his benefit each month after he dies.

#### **50% Beneficiary Option**

If Daniel chooses the 50% Beneficiary Option, his monthly benefit will be reduced to **\$3,545**, and his spouse will receive the equivalent of 50% of his benefit each month after he dies.

> For each option, if Daniel's spouse dies before he does, Daniel's monthly benefit will rise to his Member-Only Benefit amount of \$3,750.



To learn how Daniel can provide for more than one beneficiary after he dies by choosing the Compound Option, see the CalSTRS *Member Handbook* at **CalSTRS.com/publications**.

#### Changing or canceling an option election

To change or cancel your option election after you submit your Service Retirement Application, you must submit the Service Retirement Application Change Request form, found at **CalSTRS.com/forms**, no later than 30 days from the date your first service retirement benefit payment is issued.

You cannot change or cancel your option election after you're retired and the 30-day deadline has passed, except under limited circumstances.

#### **Divorce or separation**

If your option beneficiary is your current or former spouse or registered domestic partner and a final decree of dissolution of marriage or judgment of nullity was entered, or an order of separate maintenance was made, your option may be changed or canceled in compliance with the court order or judgment. In addition, an assessment may apply. For more information, see the *Community Property Guide* at **CalSTRS.com/ publications**.

#### **Reinstatement and option elections**

If you're reretiring within 12 months of your most recent reinstatement date, you may not make changes to your retirement option or beneficiaries. If you're reretiring and at least one year has passed since your reinstatement, you may keep your same option or make changes. If you make changes, your subsequent monthly retirement benefit will be subject to an assessment that may reduce your benefit for your lifetime.

If your option beneficiary dies, your option will be canceled automatically and an assessment will apply. For the remainder of the one-year waiting period, you'll have the Member-Only Benefit. If you retire again before the year is over, you'll retire with the Member-Only Benefit.

## Did you know?

#### **71% of retired CalSTRS members**

are confident or very confident they'll be able to meet their financial needs throughout retirement.

-2024 CalSTRS member survey

#### Your Defined Benefit Supplement account funds

When you retire, you'll decide how to receive the funds in your Defined Benefit Supplement account.

## **Defined Benefit Supplement account distribution**

Your most recent *Retirement Progress Report*, available at **myCalSTRS.com**, shows your Defined Benefit Supplement balance at the end of the last school year.

**If you have less than \$3,500** in your Defined Benefit Supplement account on your retirement date, you'll receive the account balance as a lump-sum payment. Your lump-sum payment may be paid directly to you or rolled over to a qualified plan, such as CalSTRS Pension2, if you have at least \$200 in your account to roll over.

**If you have \$3,500 or more** in your Defined Benefit Supplement account on your retirement date, you can choose a lump-sum payment, an annuity payment or a combination of the two.

Your annuity choices depend on whether you elect the Member-Only Benefit or the Modified Benefit for your retirement benefit (see page 11).

#### Tax consequences for Defined Benefit Supplement distributions

If you choose to receive your distribution as a lump-sum payment or a period-certain annuity of three to nine years paid directly to you, we're required to withhold at least 20% federal income tax from your payments. You may elect a higher percentage of federal tax if you choose. Unless you elect not to have California tax withheld or you're not a resident of California, we'll

withhold state tax at 2%. If you do a rollover, your rollover-eligible distributions will not be taxed at the time of distribution (unless you roll over to a Roth IRA) but instead will be taxed when you withdraw your funds.

Watch the three Defined Benefit Supplement member education videos at CalSTRS.com/ videos to learn more.

#### **Defined Benefit Supplement** rollovers

If you decide to roll over your Defined Benefit Supplement funds into Pension2, you can complete and submit your application on *my*CalSTRS since we'll obtain the required financial institution representative signatures on your behalf.

If you decide to roll over your Defined Benefit Supplement funds to a financial institution other than Pension2, a financial institution representative's signature or a Letter of Acceptance is required. You can still fill out your application on *my*CalSTRS, but you'll need to print the application, obtain the required signatures, sign it yourself—your spouse or registered domestic partner will also need to sign—and submit your completed form to CalSTRS.



See the Service Retirement Application and Tax Considerations booklet at **CalSTRS.com/** forms-publications for more information.

## Defined Benefit Supplement payment choices

With a Defined Benefit Supplement account balance of \$3,500 or more, you have three payment choices:

#### 1. Lump-sum payment

This is a one-time payment of the total amount in your Defined Benefit Supplement account as either a direct payment or a rollover to a qualified plan, such as Pension2, if you have at least \$200 in your account to roll over.

#### 2. Annuity payments

You can elect to receive your Defined Benefit Supplement funds through a series of monthly payments by electing either a period-certain annuity or a lifetime annuity.

**Period-certain annuities** provide a monthly payment made for any number of whole years from three to 10. The monthly amount you receive is based on the number of years over which the annuity is paid—the lower the number of years, the higher the amount you receive monthly. If you die before the annuity period ends, the remaining amount will be paid to your one-time death benefit recipient.

A period-certain annuity of three to nine years is eligible for rollover to a qualified plan—unless you're subject to the federal required minimum distribution rule. A periodcertain annuity of 10 years cannot be rolled over.

**Lifetime annuities** provide a monthly payment for your lifetime (if you elect the Member-Only Benefit for your Defined Benefit Program retirement benefit) or your lifetime and the lifetimes of your beneficiaries (if you elect the Modified Benefit for your Defined Benefit Program retirement benefit). Lifetime annuities cannot be rolled over—they must be paid directly to you.

• If you choose the Member-Only Benefit for your Defined Benefit Program retirement benefit and would like to receive lifetime monthly payments from your Defined Benefit Supplement account, you must elect the **Member-Only Annuity**. Any balance remaining in your accounts upon your death will be paid to your one-time death benefit recipient.

- If you choose the Modified Benefit for your Defined Benefit Program retirement benefit and would like to receive lifetime monthly payments from your Defined Benefit Supplement account, you must elect a beneficiary annuity. The amount of your monthly annuity payment depends on the percentage of your payment that you choose to have paid to your beneficiary upon your death. The same age restrictions as those for the Defined Benefit Program option beneficiary apply to your Defined Benefit Supplement annuity beneficiary (see page 12).
  - » 100% Beneficiary Annuity. All of your monthly annuity amount will be paid monthly to your option beneficiary upon your death.
  - » 75% Beneficiary Annuity. Seventy-five percent of your monthly annuity amount will be paid monthly to your option beneficiary upon your death.
  - » 50% Beneficiary Annuity. Fifty percent of your monthly annuity amount will be paid monthly to your option beneficiary upon your death.
- If you choose the Compound Option for your Defined Benefit Program retirement benefit and would like to elect the Modified Benefit for your Defined Benefit Supplement funds, you may elect any of the beneficiary annuities. The annuity you elect will be the same for each of your beneficiaries, and the apportionment of the benefit will be the same as you elect for your Defined Benefit Program monthly retirement benefit.

#### 3. Combination lump-sum and annuity payment

You can receive a portion of your Defined Benefit Supplement account as a lump-sum payment and the remaining balance as an annuity. To elect this choice, you must have at least \$3,500 remaining in your Defined Benefit Supplement account after your lump-sum payment is made.

Your Defined Benefit Supplement lifetime annuity beneficiary is the same person you designate as your Defined Benefit Program option beneficiary.

## Your Defined Benefit Supplement annuity beneficiaries

Your Defined Benefit Supplement period-certain annuity beneficiary is the same person or entity you designate as your one-time death benefit recipient. Your Defined Benefit Supplement lifetime annuity beneficiary is the same person or persons, or special needs trust, you designate as your Defined Benefit option beneficiary.

#### **One-time death benefit recipient**

You can designate a recipient to receive a one-time, lump-sum payment and any remaining period-certain annuities after your death. The one-time death benefit recipient can be a living person or an estate, trust, charity or other entity. This one-time recipient is different from the Defined Benefit Program option beneficiary who would receive a lifetime monthly benefit after your death.

If you elect a period-certain annuity for your Defined Benefit Supplement payment, your one-time death benefit recipient is also your period-certain annuity beneficiary.

> Designate your one-time death benefit recipient on *my*CalSTRS or use the *Recipient Designation* form available at **CalSTRS.com/forms.**



Consider rolling over your Defined Benefit Supplement funds to Pension2 when you retire.

To get a no-charge, no-cost comparison, call 888-394-2060.

Find the Pension2 e-book and videos online at Pension2.com.

CALSTRS oensior personal wealth plan It's your future. Choose Pension2™

#### Pension2, CalSTRS' voluntary supplemental savings plan, offers 403(b), 457(b), Roth 403(b) and Roth 457(b) plans

With Pension2, you'll belong to a plan with:

- Low and transparent costs—no commissions, no load fees and no surrender charges.
- Flexible investment choices that match your level of investment ability.
- · Experienced retirement specialists to help you define and pursue your goals in retirement.

#### Bring all your retirement savings accounts together

By rolling over money currently held in other qualified retirement plans to Pension2, you'll be able to manage your retirement savings in one place, plus you may be able to save on fees.

CalSTRS Pension2 does not guarantee any rate of return on investments. Investing involves risk, including risk of loss of principal.

## 403bCompare

#### Compare 403(b) products side by side

Visit **403bCompare.com** to find an easy way to compare costs, services and performance of your employer's 403(b) products and discover the best plan for your retirement income goals.



#### Your other considerations

Before finalizing your retirement decisions, review all other considerations that may impact your benefit.

#### Receive service retirement benefits during evaluation of your disability benefits application

If you have been injured, are unable to work and are considering applying for a CaISTRS disability benefit, you can apply to receive a monthly retirement benefit while your disability application is evaluated if you're eligible for service retirement.

If you do retire and your disability application is not approved, you'll remain on service retirement and will not be eligible for disability benefits.

A CalSTRS benefits specialist can help you understand your disability benefit coverage, provide estimates and assist you with your application.

Learn more in Your Disability Benefits Guide at **CalSTRS.com/publications**. You can find the Disability Benefits Application at **CalSTRS.com/forms**.

#### **Reduced Benefit Election**

If you're a CalSTRS 2% at 60 member between the ages of 55 and 60 and have at least five years of service credit, you can apply for retirement under the Reduced Benefit Election. You'll receive one-half of your monthly retirement benefit calculated as if you were age 60. The reduced benefit will continue for the same number of months after age 60 that you received benefits before age 60. After that, you'll receive your full retirement benefit.

You're not eligible for this program if you previously received a service retirement or disability benefit from CaISTRS, if you're a CaISTRS 2% at 62 member, or if you're applying for service retirement while your disability application is being evaluated.

If you want to elect the Reduced Benefit Election, submit the *Reduced Benefit Election* form with your *Service Retirement Application*. You can complete and submit the form online with your *Service Retirement Application* using *my*CalSTRS or download the form at **CalSTRS.com/forms**. The form includes an example to help you determine if this option is right for you.

Consult with a CalSTRS benefits specialist to make sure you fully understand the program and how it could affect your retirement benefits. Call 800-228-5453, option 3, to schedule an appointment.

#### Receive your monthly payment by direct deposit

Direct deposit gives you the quickest access to your benefit payment—your money gets securely deposited into your checking or savings account every payday.

Sign up using your *my*CalSTRS account or complete the *Direct Deposit Authorization* form, available at **CalSTRS.com**/ **forms**. Your first payment will be deposited into your account 60 to 90 days after we receive the authorization.

#### Concurrent retirement: Retiring from another California public retirement system

If you're at least age 55 and a member of certain other California public retirement systems, you may retire with fewer than five years of CalSTRS service credit if you retire for service concurrently from both systems. To receive concurrent benefits, you must service retire on the same day from both systems, or you may service retire on different dates as long as you do not perform service creditable to either system between those dates.

Each retirement system may have its own conditions for concurrent retirement. To learn about your eligibility for these provisions under another system's rules, and to find out how concurrent retirement can contribute to your benefits from another system in retirement, contact the other retirement system directly.

If you service retire from CalSTRS and the other system concurrently, your final compensation will be determined by also considering the compensation you could have earned for services performed on a full-time basis under the other system for any period in which you do not perform CalSTRS service. However, if you worked under CaISTRS-covered employment and another public retirement system in the same pay period, only your CaISTRS compensation earnable will be considered, even if your compensation was higher in the other system. You can have concurrent membership with the following California public retirement systems:

- California Public Employees' Retirement System.
- University of California Retirement Plan.
- San Francisco Employees' Retirement System.
- Legislators' Retirement System.
- The following California county retirement systems enacted under the County Employees Retirement Law of 1937:

Alameda	Mendocino	San Mateo
Contra Costa	Merced	Santa Barbara
Fresno	Orange	Sonoma
Imperial	Sacramento	Stanislaus
Kern	San Bernardino	Tulare
Los Angeles	San Diego	Ventura
Marin	San Joaquin	

#### Are you a part-time educator?

Working in multiple positions can affect your retirement benefit. Be sure to meet with a CalSTRS benefits specialist before you plan to retire. See the *Considerations for Part-time Educators* fact sheet at **CalSTRS.com/publications** for more information.

## Premium and dues deductions from your retirement benefit

After you retire, you may be eligible to have certain premiums and dues automatically deducted from your CaISTRS monthly retirement benefit.

#### Health insurance premium deductions

CalSTRS does not provide health or dental insurance coverage for members. However, state law requires school districts to offer retiring CalSTRS members the option to continue their medical and dental insurance at their own cost. Your health insurance premiums may be partially or fully paid by your school district after retirement, depending on your collective bargaining agreement. Benefits vary from district to district.

If you're interested in a health insurance deduction, contact your employer's human resources department. We can deduct health premiums from your monthly retirement benefit and forward them to your health insurance carrier, if your carrier has an agreement with us. We'll set up a deduction for you after we receive the appropriate paperwork from your employer or administering organization. To cancel, verify coverage information or change premium amounts, contact your employer or administering organization.

#### **Medicare Premium Deduction Service**

If you're enrolled in both Medicare Part A and Part B, you may have your Part B premiums deducted from your monthly benefit by submitting the *Medicare Payment Authorization* form, available at **CalSTRS.com/forms**, along with a copy of your most recent unpaid Medicare Premium bill.

**Note:** There may be advantages to paying your Medicare premiums directly through the Centers for Medicare and Medicaid Services. You must decide what is best for your situation.

#### **Association dues deductions**

Several associations, including the California Retired Teachers Association, California Teachers Association and Association of California School Administrators, have arranged to have dues deducted from CalSTRS retirement payments.

If you're interested in having your dues deducted from your retirement payments, contact the association (see listing on page 33). After we receive the appropriate paperwork from the association, we'll set up a deduction. To cancel a deduction, you'll need to contact the association directly.

#### **Community property settlements**

If you divorce or legally separate from your spouse or terminate your registered domestic partnership while a CaISTRS member, your benefits may be subject to a community property settlement. When a court order specifically requires your benefits to be divided, CaISTRS must receive:

- A complete certified copy of your final court judgment of dissolution, legal separation or termination of domestic partnership.
- A full copy of any settlement agreement, including exhibits and attachments.

If we have not received your documents, we may ask you to provide them. Failure to provide the required documents may result in your benefit payment being delayed without interest.

For more information, see the *Community Property Guide* at **CalSTRS.com/publications**.



#### **Medicare Premium Payment Program**

The CalSTRS Medicare Premium Payment Program, which pays Medicare Part A premiums for eligible retired members, is not offered to members with a retirement date on or after July 1, 2012. Your most recent retirement date is used to determine your eligibility. See the *Member Handbook* to learn more.



# 铅

#### Your retirement benefit and Social Security

As a member of CalSTRS, you do not pay into Social Security, so you do not earn Social Security benefits for your CalSTRS-covered work. If you're counting on a Social Security benefit through other employment or your spouse, two federal rules—the Windfall Elimination Provision and the Government Pension Offset—may leave you with less Social Security income in retirement than you expected.

Social Security is a federal program, and neither CalSTRS nor the State of California has control over Social Security eligibility requirements or benefit or offset calculations. Your CalSTRS retirement benefit will not be reduced or eliminated by these two rules.

Let the Social Security Administration know when you plan to retire so that your Social Security benefit may be adjusted. Otherwise, you'll have to repay any excess Social Security benefits you receive once you begin receiving your CaISTRS benefit.

For more information, contact Social Security at 800-772-1213 or visit **ssa.gov/gpo-wep** where you'll also find calculators.

#### **Working after retirement**

If you decide to return to work after retirement, learn about the postretirement restrictions that may impact your benefit.

You can continue to receive your full CaISTRS retirement benefit, without impacting your CaISTRS benefits, if you take a job outside of CaISTRS-covered employment, including work in:

- Private industry outside of the California public school system.
- Private schools.
- Public schools outside of California.
- University of California or California State University systems.

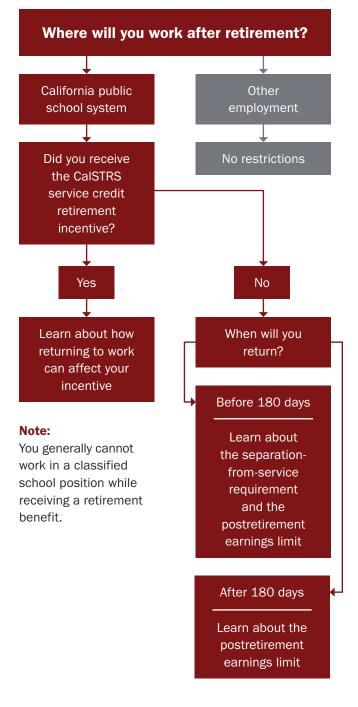
If you return to work and perform retired member activities in the California public school system as an employee, an independent contractor or an employee of a third party, except under a very narrow exception, there are restrictions under California state and federal law.

You cannot:

- Earn any pay without affecting your retirement benefit if you return to work before the 180-calendar day separation-from-service requirement.
- Earn more than the annual earnings limit without affecting your CalSTRS retirement benefit.
- Work in a classified position except, under certain circumstances, as a teacher's aide.

In addition, if you retired under the Retirement Incentive Program, you'll lose the ongoing increase in your benefit from the incentive if you take any job, including substitute teaching, as an employee, an independent contractor or an employee of a third party within five years of retirement with the employer that offered the incentive.

See the *Working After Retirement* fact sheet at **CalSTRS.com/publications** and view the video at **CalSTRS.com/videos**.



#### **Separation-from-service requirement**

If you return to work and perform retired member activities, your retirement benefit will be reduced dollar for dollar by any compensation earned—including employer contributions to tax-sheltered annuities and other tax-favored products—during the first 180 calendar days following your most recent retirement date, up to your benefit payable during that period.

There are no exemptions from the separation-fromservice requirement if you're under normal retirement age or you received a retirement incentive.

There is a narrow exemption if you're over normal retirement age. Normal retirement age is age 60 for CaISTRS 2% at 60 members and age 62 for CaISTRS 2% at 62 members. The requirement may not apply if your appointment is necessary to fill a critically needed position, you did not receive any financial inducement to retire, and your termination of service was not the cause of the need to acquire your services. Starting July 1, 2024, the employer must not have had a reduction-in-force layoff within the prior 18 months for you to be eligible for this exemption.

Your employer must submit documentation substantiating your eligibility for this exemption to us. Within 30 calendar days after we receive all the required documents, we'll determine if the exemption is approved and let you and your employer know.

Your employer must submit the documentation before your expected start date. It's recommended your employer submit the documentation well before your start date to allow time for us to confirm whether you're approved for an exemption before you start working.

#### Annual postretirement earnings limit

In addition to the separation-from-service requirement, you're also subject to the annual postretirement earnings limit if you return to work and perform retired member activities.

If you return to work after the 180-calendar day separation-from-service requirement and perform retired member activities as an employee, an independent contractor or an employee of a third party, you can earn up to the annual postretirement earnings limit without affecting your benefit. If your earnings from your work performing retired member activities—including employer contributions to tax-sheltered annuities and other tax-favored products—exceed the annual earnings limit, we'll withhold all of your gross monthly retirement benefit until we collect your excess earnings in full, up to the amount of your annual retirement benefit, minus reductions due to the separation-from-service requirement.

The earnings limit for the 2024–25 school year is \$74,733. Check **CaISTRS.com/limits** for the 2025–26 earnings limit.

Any amount you earn performing retired member activities during the first 180 calendar days of retirement will also count against the annual postretirement earnings limit for the appropriate fiscal year.

**Example:** If you perform retired member activities in the 2024–25 school year after the first 180 calendar days following retirement and earn \$78,000, you'll have exceeded the annual earnings limit of \$74,733 by \$3,267. If your annual retirement benefit is \$3,267 or more, we'll withhold your monthly retirement benefits until we collect \$3,267.

Retired member activities include employment in the California public school system as an employee, an independent contractor or an employee of a third party—including substitute teaching.

## Exclusion from the earnings limit for certain third-party employers

You may be excluded from both the earnings limit and other postretirement employment requirements if:

- You return to work for a third-party employer that does not participate in a California public pension system.
- The activities performed are not normally performed by employees of a CaISTRS employer, and the activities are performed for 24 months or less.

#### **Reinstatement after retirement**

You may voluntarily terminate your retirement and reinstate to active membership any time after the date of your retirement by submitting the *Reinstatement After Retirement* form. You can submit this form up to six months before you plan to reinstate.

Your reinstatement date can be any day during the month in which we receive your signed *Reinstatement After Retirement* form. For example, if you want your retirement to end as of July 15, 2025, we must receive your form no later than July 31, 2025.

If you decide to remain retired after submitting your application, you may cancel your reinstatement application as long as we receive your request by the last day of the month in which your reinstatement was to become effective.

#### When you're ready to retire again

Your new retirement date must be at least one day after the date you reinstated. If you reretire within 12 months of reinstating, you may not make changes to your retirement option or beneficiaries.

If your next retirement date is 12 months after you reinstated, you may change or cancel your option election, but your benefit will be subject to an assessment that may reduce your benefit for your lifetime. Once you have retired, you may make a postretirement option change only under limited circumstances.

See the *Member Handbook* at **CalSTRS.com/publications** for more information on postretirement option changes.

To learn how reinstatement could affect your future retirement benefits, meet with a CalSTRS benefits specialist.

#### **Volunteering in retirement**

If you volunteer during retirement, be aware that because the law generally requires that you be compensated at the same pay rate as other employees, an employment arrangement that involves volunteering in a position that would otherwise be creditable to CalSTRS—such as volunteering to serve as a school principal—may be subject to the postretirement earnings limitations. Keep your mailing and email addresses current to avoid delays in benefits or communications. When you submit changes using *my*CalSTRS or the *Address Change Request* form available at **CalSTRS.com/ forms**, we'll send you a letter and an email confirming the update.





## STEP TWO: Complete and submit your application and forms

To apply for service retirement, you'll need to submit the Service Retirement Application. You can complete and submit your application online using *my*CalSTRS or you can complete a paper form and submit it via mail or fax. If you're unable to submit your application before your retirement date, you can backdate your retirement to any day following your last day of work, vacation or compensated approved leave for your CalSTRS-covered position, but no earlier than January 1, 2012.

**Note:** Service credit purchases must be paid in full before your retirement date.

#### Submit your application online

Completing and submitting your application online using *my*CalSTRS is easy, fast and secure, plus you'll:

- Receive step-by-step guidance to complete your application correctly.
- Save time since your member-specific information is autofilled.
- Receive an immediate email confirmation when we receive your application and after it has been processed.
- Receive prompt emails if we need additional information to process your application.

Register for a Service Retirement Application Demonstration at CalSTRS.com/webinars for help submitting your application online.

## **my**CALSTRS

#### Activate your myCalSTRS account

Create your *my*CalSTRS account if you haven't already done so. To begin, go to **myCalSTRS.com** and click on *Register Now*. If you need help, call us at 800-228-5453.

#### Protect your myCalSTRS account

Review your *my*CalSTRS account regularly to make sure your information is accurate. Choose a strong password, do not share it with others and change it immediately if you know or suspect it has been compromised.

#### Submit your application in paper format

The fastest and easiest way to submit your Service Retirement Application is online via *my*CalSTRS. If you'd like to submit your application in paper format, be sure to submit each required form. All the forms you may need to retire are listed on page 30.

Carefully read and follow the instructions for each form to avoid processing delays. You can print or order the forms you need at **CalSTRS.com/forms**. Once complete, you can mail or fax them to us or return them at any CalSTRS member service center. Our contact information is listed on all forms and online at **CalSTRS.com/contact**. All paper applications are processed in the order they are received. Incomplete applications are not processed and will be returned by mail.

When completing your paper retirement application and other forms, be sure to:

- Carefully read the instructions, including the Special *Tax Notice: Your Rollover Options*.
- Make photocopies of the forms beforehand in case you need to start over. You can also download and print new forms at CalSTRS.com/forms. If you need to make a correction, draw a line through the error and make your correction, then initial and date next to the change or use a new form. Your spouse or registered domestic partner also needs to initial changes.

- Attend a Service Retirement Application Demonstration webinar to get step-by-step instructions on filling out your application. Register at **CalSTRS.com/webinars** or call 800-228-5453, option 3.
- Print clearly in blue or black ink or type all information requested. Do not use pencil, erasable ink or light-colored ink.
- Remember to sign and date your Service Retirement Application and other forms. For forms to be legally accepted by CaISTRS, you and your spouse or registered domestic partner must sign and date all forms where indicated. If your spouse or registered domestic partner cannot or refuses to sign the forms, complete the Justification for Non-Signature of Spouse or Registered Domestic Partner form. This form may require supporting documentation.
- Make a copy of each completed form you submit for your records.



#### Service Retirement Application paper form checklist

This checklist will help you avoid common errors that result in your paper application being returned for corrections. If you submit a paper application between April 1 and July 31, processing times may be longer than during nonpeak months. You can submit your application online using *my*CalSTRS for faster processing.

#### **Section 1: Member information**

Did you complete all of the member information?

#### **Section 2: Retirement information**

- Did you provide a retirement date?
- Did you provide the date of your last day of work, vacation or compensated approved leave?
- □ Is your retirement date at least one day after your last day of work, vacation or compensated approved leave?
- □ If you're applying for the Reduced Benefit Election, did you complete and attach the *Reduced Benefit Election* form?
- □ If you plan to retire concurrently from another California public retirement system, did you complete the required information?

#### **Section 3: Your Defined Benefit Program election**

Did you elect the Member-Only Benefit or the Modified Benefit?

If you elected the Modified Benefit and previously submitted a Preretirement Election of an Option form:

Did you state the name of your elected beneficiary and the percentage amount?

If you elected the Modified Benefit and did not previously submit a Preretirement Election of an Option form:

- Did you provide all the required option and beneficiary information?
- Did you provide a birthdate verification document for your beneficiary?

#### **Section 4: Your Defined Benefit Supplement Program election**

#### 4.1 Defined Benefit Supplement Program election

- Did you elect one choice for your Defined Benefit Supplement funds: either a lump-sum payment, annuity payment, or combination lump sum and annuity?
- □ If you elected the annuity payment, did you indicate either the period-certain annuity of three to 10 years or the lifetime annuity?
- □ If you elected the combination lump-sum and annuity, did you indicate the lump-sum amount and choose either a period-certain annuity of three to 10 years or a lifetime annuity?

#### 4.2 Defined Benefit Supplement Program payment instructions

□ If you elected a lump-sum payment or a period-certain annuity of three to nine years, did you elect either direct payment or rollover?

If you elected a rollover to Pension 2:

Did you indicate the dollar amount or percentage to transfer?
 (You do not need to provide financial institution information or get a financial institution signature.)

If you elected a rollover to another qualified plan with a financial institution, did you:

- □ Select one of the three plan types?
- Provide the account number?
- Complete the financial institution information?
- Obtain the financial institution representative's signature or a Letter of Acceptance?

#### Section 5: Defined Benefit Program tax withholding preferences

Did you elect your California state and federal income tax withholding preferences?

#### Section 6: Defined Benefit Supplement Program tax withholding preferences

□ If you elected a lifetime annuity or the Period-Certain Annuity of 10 years, did you indicate your California state and federal income tax withholding preferences?

## Section 7: Defined Benefit Supplement Program tax withholding for lump sum or period-certain annuities of three to nine years

□ If you elected a lump-sum payment or a period-certain annuity of three to nine years, did you indicate if you want California state tax withheld?

#### **Section 8: Required signatures**

- Did you indicate your marital status by checking all boxes that apply to you?
- Did you sign and date the form with your signature date?
- Did you sign within six months of your requested retirement date if requesting a retirement date in the future?
- Did your spouse or registered domestic partner sign and date the form with their signature date?
  - □ If not, did you check the corresponding box and attach the Justification for Non-Signature of Spouse or Registered Domestic Partner form?

#### **Before submitting your application**

- Are your name and Client ID or Social Security number on all pages?
- Did you complete all pages of the application?
- Did you initial and date any corrections?
- Did your spouse or registered domestic partner initial and date any corrections?
- Did you make a copy of your application and supporting documents for your records?

#### Service retirement forms checklist

To apply for service retirement, you must submit the *Service Retirement Application*. In addition, each of your employers during your last 12 months of employment must submit the *Express Benefit Report* form to verify your last day of work, vacation or compensated approved leave and report unused sick leave. There are also other forms that we recommend you complete when you retire and some forms that may be needed based on your specific circumstances. You can find these forms at **CaISTRS.com/forms**, or they can be completed electronically on *my*CaISTRS where indicated.

Form name	Purpose	Reason to use this form	On myCalSTRS
Required			
Service Retirement Application SR0059	To apply for service retirement as a Defined Benefit Program member.	Required for a service retirement. Includes distribution of your Defined Benefit Supplement funds.	Yes
Express Benefit Report SR0554E	To have your employer verify your last day of work, vacation or compensated approved leave and report unused sick leave.	Required for verification of employment termination and unused sick leave to adjust your benefit.	Yes
Recommended			
Direct Deposit Authorization	To send your retirement benefit directly to your financial institution.	Provides a convenient and safe way to receive your retirement benefit.	Yes
Recipient Designation MS0002	To designate living persons, an estate, trust, charity or other entity to receive the one-time death benefit.	Confirms your one-time death benefit wishes are recorded at CaISTRS and avoids probate for this benefit after your death.	Yes
Special circumstances			
☐ Justification for Non-Signature of Spouse or Registered Domestic Partner MS1125A	To explain why your spouse's or registered domestic partner's signature is not on forms that require it.	If you're married or registered as a domestic partner and your spouse or registered domestic partner is unable or refuses to sign forms when required.	Yes
Compound Option Election SR0363 This separate form must be submitted with the Service Retirement Application or the Service Retirement Application Change Request if you're electing the Compound Option.	To designate one or more option beneficiaries—a living person or persons, or a special needs trust—to receive an allocation of your Member-Only Benefit with an option choice for each.	When you want to elect the Compound Option and are submitting a Service Retirement Application for the first time or are making a change with the Service Retirement Application Change Request form.	Yes
Reduced Benefit Election SR1613 This separate form must be submitted with the Service Retirement Application if you're applying for the Reduced Benefit Election.	To elect the Reduced Benefit Election, you must be at least age 55, but under age 60, and have at least five years of service credit.	Receive one-half of your monthly benefit calculated as if you were age 60 for the same number of months after age 60 that you received payments before age 60. After that, you receive your full benefit.	Yes
Certification of a Special Needs Trust SR1854	To designate a trust for an individual who is disabled as an option or annuity beneficiary.	Required if one or more of your beneficiaries is a special needs trust.	No
Service Retirement Application Change Request SR1328	To make a change to your application or cancel it.	CalSTRS must receive this form within 30 days of the date your first benefit payment is issued.	No

### **CalSTRS' role in your retirement process**

After you submit your Service Retirement Application, what you can expect from us and when is detailed below.

Once CalSTRS receives your Service Retirement Application, we	When	
Send you a letter acknowledging processing of your application.	Within two weeks of processing your paper application or instantly via email if you apply online.	
Review your packet for all necessary information.	Within 30 days of receiving your application packet.	
May request additional information from you or your former employer, including any court-ordered community property documents. (Ask your employer to submit your completed <i>Express Benefit Report</i> form to decrease the need for us to request additional information from you or your employer.)	Any time during the application process.	
<ul> <li>Send an award letter that includes:</li> <li>The amount of your monthly benefit.</li> <li>How your monthly benefit was calculated.</li> <li>The total amount of your contributions and interest as of your retirement effective date.</li> </ul>	Within two to three weeks of processing your complete application, or three to four weeks before your retirement date if the complete application was received more than six weeks prior to your retirement date.	
Send your first benefit payment based on the information on file at the time of retirement. If your retirement date is not the first of the month, your first benefit payment will be prorated.	Within 45 days of your retirement date or the date we process your retirement application and all applicable forms, whichever is later.	
Send your requested Defined Benefit Supplement payment based on the information on file at the time of your retirement.	Within 45 days of your retirement date or the date we process your retirement application and all applicable forms, whichever is later.	
Send adjustment letters.		
<ul> <li>Your benefit payment may be adjusted as we receive additional information from your employer, including any unused sick leave or retirement incentive.</li> </ul>	Any time after your retirement date.	
• Unused sick leave may take several months to process if we do not receive the <i>Express Benefit Report</i> around the same time as your application.		
<ul> <li>Reconciliation of underpayments or overpayments will be made during this period.</li> </ul>		
• Save your most recent adjustment letter to determine your tax liability.		
Provide an annual benefit adjustment equal to 2% of your initial benefit. These adjustments are not compounded or based on inflation.	Effective September 1 of each year, beginning after the first anniversary of your retirement. The automatic adjustment is reflected in your October 1 payment.	



When you complete and submit your application online using *my*CalSTRS, your timeline typically will be much faster.

# Your CalSTRS resources

#### Online

#### **myCalSTRS**

Access your account information and balances, service credit total, forms and more. Start at **myCalSTRS.com**.

#### CalSTRS.com

Find information about CalSTRS benefits and services, webinars, publications, forms, benefit estimate calculators and more at **CalSTRS.com**.

## Stay connected



#### **Locations**

Member service centers and satellite offices are located throughout California. For current hours and to schedule an appointment, call 800-228-5453, option 3.

For the most recent listing of our offices, visit **CalSTRS.com/ local-offices**.

Member service centers		
Fresno	Riverside	
Glendale	San Diego	
Irvine	Santa Clara	
West Sacramento		

#### **Publications**

Read about CaISTRS benefits and services. You can order a printed copy of CaISTRS publications using the forms and publications bulk ordering system at **CaISTRS.com/** ordering.

Publications with additional information about your CalSTRS benefits and other retirement considerations include:

- Community Property Guide
- Concurrent Retirement
- Member Handbook
- Social Security, CalSTRS and You
- Working After Retirement

Read our publications online at **CalSTRS.com/publications**.

#### **Forms**

Find the forms you need to update your address, change your direct deposit information, reinstate after retirement, change your tax withholding, request verification of benefits for the Social Security Administration, and more.

To access our forms online, visit **CalSTRS.com/forms** and **myCalSTRS.com**.

#### **CalSTRS ombuds**

The Office of the Ombuds provides independent, impartial, confidential and informal assistance in resolving problems and conflicts that are not solved through the usual CalSTRS communication channels. The office is a place CalSTRS members and the public can voice their concerns. The ombuds will help problem solve and may recommend a variety of options toward responsibly addressing a raised concern.

To contact the ombuds, go to CalSTRS.com/ombuds.



## Stay informed with the *Retired Educator* newsletter

Once you retire, you'll receive our *Retired Educator* newsletter with information specifically for retirees and beneficiaries. Released twice a year in summer and winter, the newsletter includes:

- Information about pay dates and the annual postretirement earnings limits.
- Updates on the Teachers' Retirement Board, legislation and investments.
- Details about benefits and services available for retirees.

Look for *Retired Educator* in the mail or request to have the newsletter emailed directly to you by updating your newsletter preferences on *my*CalSTRS.

Read the latest *Retired Educator* issue at **CalSTRS.com/newsletters**.

#### **Retired educator organizations**

Organizations for retirees provide services to their members and may be legislative advocates for bills affecting retired educators. Contact information for organizations is provided as a courtesy and not as an endorsement.

#### Association of California School Administrators

1029 J Street, Suite 500 Sacramento, CA 95814 800-608-2272 **acsa.org** 

Faculty Association of California Community Colleges 1823 11th Street

Sacramento, CA 95811 916-447-8555 faccc.org

#### California Federation of Teachers

Administrative Office 2550 North Hollywood Way, Suite 400 Burbank, CA 91505 818-843-8226 cft.org

United Educators of San Francisco– Retired Division 2310 Mason Street San Francisco, CA 94133 415-956-8373 uesf.org

#### California Retired Teachers Association

1750 Howe Avenue, Suite 630 Sacramento, CA 95825 916-923-2200 **calrta.org** 

#### United Teachers Los Angeles-Retired

3303 Wilshire Boulevard, 12th Floor Los Angeles, CA 90010 213-385-0300 utla.net

#### California Teachers Association/ National Education Association-Retired

P.O. Box 921 Burlingame, CA 94011 650-697-1400 **cta.org/retired**  影

# Glossary

#### Age factor

The percentage of your final compensation that you'll receive as a retirement benefit for every year of service credit. The age factor is based on your age on the last day of the month in which your retirement is effective.

For CalSTRS 2% at 60 members, the age factor at age 60 is 2%. The age factor decreases the earlier you retire, decreasing to 1.1% at age 50 and gradually increasing the closer to age 60 you retire. If you retire after age 60, the age factor gradually increases to a maximum of 2.4% at age 63. For example, if you retire at age 60 and have 20 years of service, you'll receive 2% (your age factor at age 60) of your final compensation multiplied by the 20 years of service credit, or 40% of your final compensation (2% × 20).

For CalSTRS 2% at 62 members, the age factor at age 62 is 2%. The age factor decreases the earlier you retire, decreasing to 1.16% at age 55 and gradually increasing the closer to age 62 you retire. If you retire after age 62, the age factor gradually increases to a maximum of 2.4% at age 65.

#### Annual benefit adjustment

An automatic annual increase to your monthly benefit. The increase is effective September 1 of each year after the first anniversary of your retirement date. Annual benefit adjustments are calculated at 2% of your initial benefit. The increase is not compounded or linked to inflation.

#### Annualized pay rate

The salary and wages a person could earn during a school term for an assignment if creditable service were performed for that assignment on a full-time basis.

#### Assessment

A reduction applied to your benefit if you change or cancel your preretirement election of an option or if your beneficiary dies prior to your retirement date. The amount is the actuarial equivalent of the coverage you received as a result of the preretirement election. The reduction does not apply in all circumstances.

#### **Career factor**

For members under the CalSTRS 2% at 60 benefit structure, if you retire with at least 30 years of earned service credit, 0.20% is added to your age factor up to a maximum age factor of 2.4%. For example, at age 60 and 3 months, the normal age factor is 2.033%. With the career factor added, the age factor would be 2.233%. The career factor does not apply if you die before retirement without a *Preretirement Election of an Option* form on file at CalSTRS. Members under the CalSTRS 2% at 62 benefit structure are not eligible for the career factor.

#### **Classified position**

Any position not requiring certification qualifications. Classified service includes every position not defined by the California Education Code as requiring a certificate or credential and not specifically exempted. Exempted service can be found in California Education Code sections 45103 and 45256.

#### **Client ID**

A CalSTRS randomly generated number used to identify members. We use your Client ID instead of your Social Security number to secure your identity. You can find your Client ID on your *Retirement Progress Report* available in your *my*CalSTRS account.

#### **Compensation earnable**

The weighted average of the amount you would have been paid if you had worked in each of your assignments on a full-time basis, plus any remuneration in addition to salary, not including compensation for which contributions are credited to your Defined Benefit Supplement account.

#### **Concurrent service retirement**

Retiring for service at the same time from CalSTRS and one of the following California public retirement systems: California Public Employees' Retirement System, San Francisco Employees' Retirement System, University of California Retirement Plan, Legislators' Retirement System, or those systems established under the County Employees Retirement Law of 1937. Or you may retire for service on different dates as long as you did not perform service creditable to either system between those dates.

#### **Creditable service**

Specific employment activities performed for a school district, community college district, county office of education or eligible charter school that meets the minimum requirements for the specific employer type. These activities include teaching, mentoring, vocational or guidance counseling, services related to school curriculum, and a variety of administrative duties. Includes school health professionals, school librarians, superintendents and others.

#### **Credited service**

Service credit for which required contributions have been paid. See the service credit definition on page 36.

#### **Defined Benefit Program**

A benefit program within the California State Teachers' Retirement System that provides a lifetime retirement benefit (based on a formula using service credit, an age factor and final compensation) and survivor and disability benefits for California's public school educators who are members of the program.

#### **Defined Benefit Supplement Program**

A cash balance plan for Defined Benefit Program members that provides an additional retirement benefit. Contributions on earnings for service performed in excess of one year are credited to your Defined Benefit Supplement account. For every dollar you and your employer contribute to this program, your account is credited accordingly. Your account earns guaranteed interest and any additional earnings credits declared by the Teachers' Retirement Board.

For CalSTRS 2% at 60 members, contributions on earnings for limited-term payments are also credited to your Defined Benefit Supplement account.

#### **Final compensation**

The highest average annual compensation earnable during a specified period of CalSTRS-covered paid employment.

For members under the CalSTRS 2% at 60 benefit structure, the period is 12 consecutive months if you have at least 25 years of service credit. If you have fewer than 25 years of service credit, and you're not an eligible classroom teacher who has a collectively bargained final compensation period of 12 consecutive months, the period is 36 consecutive months. For members under the CaISTRS 2% at 62 benefit structure, the period is 36 consecutive months regardless of your years of service.

#### Hybrid retirement system

As a CalSTRS member, you participate in a hybrid retirement system that includes traditional defined benefit (Defined Benefit Program), cash balance (Defined Benefit Supplement Program) and voluntary defined contribution (CalSTRS Pension2) plans. You also have survivor and disability benefits.

#### Member

You're a member if you have been credited with service in the Defined Benefit Program and have not received a refund for that service.

#### **Member-Only Benefit**

The highest monthly benefit you can receive for your lifetime when you retire for service or disability.

#### **Modified Benefit**

A reduced benefit that allows you to provide an ongoing lifetime benefit to one or more option beneficiaries after your death. The reduction to your Member-Only Benefit depends on which option you choose, your age and the age of your option beneficiary when the election is made.

#### Normal retirement age

For CalSTRS 2% at 60 members, normal retirement age is 60. For CalSTRS 2% at 62 members, normal retirement age is 62.

#### **One-time death benefit**

A one-time benefit paid to your designated recipients (may be a person, trust, charity, corporation, estate or other entity) after you die.

#### Option

A Defined Benefit Program feature that allows you to distribute your retirement benefit over your lifetime and the lifetimes of other people after your death.

#### **Postretirement earnings limits**

There are two postretirement earnings limits that apply to CalSTRS members: the annual earnings limit and the separation-from-service requirement.

#### **Annual postretirement earnings limit**

If you return to work and perform retired member activities after the 180-calendar day separation-fromservice requirement in the California public school system as an employee, independent contractor or employee of a third party, you can earn up to the annual postretirement earnings limit without affecting your benefit. Your CalSTRS benefit will be reduced dollar for dollar by the amount of creditable earnings in excess of the earnings limit up to your annual retirement benefit, minus reductions due to the separation-from-service requirement.

The Teachers' Retirement Board adjusts the earnings limit annually. For the 2024–25 school year, the limit is \$74,733. Check **CalSTRS.com/limits** for the 2025–26 earnings limit.

If you perform retired member activities during the first 180 calendar days after retirement when you're subject to the separation-from-service requirement, any pay you earn will also count against the annual postretirement earnings limit for the appropriate fiscal year.

#### Separation-from-service requirement

If you return to work after service retirement and perform retired member activities during the first 180 calendar days after your most recent retirement date in the California public school system as an employee, independent contractor or employee of a third party, your retirement benefit will be reduced dollar for dollar by the amount you earn up to your benefit payable during the 180 calendar days.

In addition, any amount you earn performing retired member activities during the first 180 calendar days of retirement will also count against the annual postretirement earnings limit for the appropriate fiscal year.

There are no exemptions if you're under normal retirement age or if you received a retirement incentive. Following the 180-calendar day period, you may return to work under the annual postretirement earnings limit.

#### **Reduced Benefit Election**

A retirement alternative for Defined Benefit Program members if you're under the CalSTRS 2% at 60 benefit structure. You'll receive one-half the monthly benefit amount calculated as if you were age 60. The reduced benefit will continue for the same number of months after age 60 that you received benefits before age 60. After that, you'll receive your full retirement benefit. To be eligible, you must be at least age 55, but under age 60, and have at least five years of service credit. You're not eligible if you previously received a CalSTRS service retirement or disability benefit or if you're applying for service retirement while your disability application is being evaluated.

#### **Retired member activities**

Specific employment activities, such as teaching, guidance counseling, mentoring, services related to school curriculum and certain administrative duties, performed in retirement in the California public school system as an employee of an employer, as an independent contractor or as an employee of a third party except under limited circumstances.

#### **School term**

The period of time that begins on the first day and ends on the last day creditable service is required to be performed by a member employed on a full-time basis.

#### **School year**

Refers exclusively to the fiscal year: July 1 of one calendar year to June 30 of the following calendar year.

#### **Service credit**

Accumulated period in years, including partial years, for which you earned creditable compensation and made contributions under the Defined Benefit Program. Your service credit is one of the factors used to determine your eligibility for benefits payable under the Defined Benefit Program. Service credit cannot exceed 1.000 in any given school year.



# **Trust CalSTRS, not** impersonators

As a fiduciary, CalSTRS is bound by law to protect the financial interests of all CalSTRS members and beneficiaries. Some companies promoting free retirement planning advice may not be held to the same standards. As you plan for retirement, be sure to speak with an authorized CalSTRS representative and not an impersonator.

A CalSTRS representative will:

- Have an email address ending in @CalSTRS.com.
- Have access to your CalSTRS or Pension2 account information.
- Be able to provide a CalSTRS ID badge or business card.
- Not sell insurance products.

We'll never meet with you to discuss your personal CalSTRS accounts outside of a designated CalSTRS office. You can schedule an appointment with a CalSTRS benefits specialist by calling 800-228-5453, option 3.

Some CaISTRS Pension2 representatives may be affiliated with Voya Financial. Their names and photos are listed at **CaISTRS.com/trust-CaISTRS**. Email us at **RepCheck@CaISTRS.com** if you meet with someone you think may not be an authorized representative.

#### **CalSTRS** resources



WEB CalSTRS.com myCalSTRS.com 403bCompare.com Pension2.com STAY CONNECTED

### 

CALL 800-228-5453

Calls from within the U.S. 916-414-1099

Calls from outside the U.S.

888-394-2060 CalSTRS Pension2<sup>®</sup> Personal wealth plan

844-896-9120 CaISTRS Compliance and Ethics Hotline **CaISTRShotline.ethicspoint.com** 

#### (ji)

WRITE

**Postal mail** P.O. Box 15275 Sacramento, CA <u>95851-02</u>75

Overnight delivery to CaISTRS Headquarters 100 Waterfront Place West Sacramento, CA 95605

## $\bigcirc$

#### VISIT

Find your nearest CalSTRS office at CalSTRS.com/local-offices.

Call ahead to find out the hours and services available at your local office.



#### 916-414-50



California State Teachers' Retirement System COM 0377 (rev 1/25)